

dotFIT Multivitamin & Mineral Formulas Specialty Design Criteria

*The peer reviewed referenced article titled, "Vitamin and Mineral Supplementation in Human Health—A Case for Public Policy," supplies the extra support documentation for the following information.*¹

Introduction to Formulating

All humans require the same vitamins and essential minerals (VM) to create, develop and maintain life.² The differences are the amounts necessary during various life phases³ (see Appendix and Table 1). After 18 years of age, the consumed daily VM amounts necessary for non-diseased or non-genetically compromised people to potentially achieve better health published in the Dietary Guidelines for Americans (DGA) and referred to as the Dietary Reference Intakes (DRIs), varies little, with the true variances attributed to activity, size and to a far lesser degree, gender and age.^{3, 4} The wide range of safety and efficacy within the established individual VM intake, which is from the Estimated Average Requirement (EAR), Recommended Dietary Allowances (RDA) or Adequate Intake (AI) up to the Tolerable Upper Limit (UL) or NO Observed Adverse Effect Level (NOAEL), for adults,³ allows a single formula to adequately complement diets of the greater adult population,^{3, 5, 6, 7, 8, 9} including fortified foods, ^{10, 11} to achieve recommended VM intakes (e.g. RDA/AI).³ In fact, among adults complete vitamin and mineral formulas targeted by gender and age are generally marketing exaggerations and unnecessary,³ with the exception of formulating for high activity, such as regular participation in prolonged physical exertion, such as competitive athletes and exercisers consistently partaking in long or difficult training

bouts. ¹², ¹³, ¹⁴, ¹⁵, ¹⁶, ¹⁷, ¹⁸, ¹⁹, ²⁰, ²¹, ²², ²³, ²⁴, ²⁵, ²⁶, ²⁷, ²⁸, ²⁹, ³⁰, ³¹, ³², ³³, ³⁴, ³⁵, ³⁶, ³⁷, ³⁸, ³⁹, ⁴⁰, ⁴¹, ⁴², ⁴³, ⁴⁴, ⁴⁵ Moreover, as we propose, since humans all require the same VM at all life stages, ^{2,4} lifelong continuous complete vitamin mineral supplementation (LCVMS) starting with the prenatal followed by a formula with the dosage adjusted as necessary during development years up to age 18, ³ would all but eliminate the need for a customized elderly or gender-based vitamin and mineral supplement (VMS) because complete vitamin and mineral supplement (CVMS) use is not a treatment for a condition (other than correcting insufficiencies/deficiencies) but functions as a lifelong prevention tool. ¹ And finally, continual adjusted personalized adult vitamin and mineral supplementation based on diet, aging and genetics may appear ideal, ⁴⁶ but this practice is not practical (e.g. DNA, blood testing, etc.), affordable or realistic (including accuracy, definitions or subsequent corrections), in this moment in science, ^{47, 48} not to mention accounting for the everchanging diets and food trends. ^{49, 50, 51, 52, 53, 54, 55, 56, 57, 58, 59, 60, 61, 62} At present, testing to personalize VMS should be considered a clinical tactic and unnecessary for the vast majority of people needing to only correct their VM intakes from food alone to meet the RDAs. Customized dosing by age or genetics and especially when outside the individual VM established tolerable upper limit or DRIs should be considered a clinical treatment to be monitored by a qualified health professional.^{47,48}

Table 1 - Dietary Reference Intakes (DRIs), LOAEL and NOAEL Definitions

EAR - Estimated	A nutrient intake value that is estimated to meet the requirement of half the healthy individuals in
Average Requirement	a particular life stage and gender group.
RDA - Recommended	The dietary intake level that is sufficient to meet the nutrient requirement of nearly all (97 to 98
Dietary Allowance	percent) healthy individuals in a particular life stage and gender group.
	A recommended intake value based on observed or experimentally determined approximations or
AI - Adequate Intake	estimates of nutrient intake by a group (or groups) of healthy people that are assumed to be
	adequate. Used when an RDA cannot be determined.
UL - Tolerable Upper	The highest level of nutrient intake that is likely to pose no risk of adverse health effects for almost
Intake Level	all individuals in the general population.

DRIs are nutrient-based reference values for the U.S. and Canadian populations.



dotFIT Practitioner Improvements Over Consumer Channel MVM Products

Direct to consumer (DTC) MVM products often have shortcomings because they're forced to compete on price due to the wide array of similar products in the marketplace. Common inadequacies (addressed below) in MVM formulas found in mass retail include, but are not limited to, insufficient amounts of certain ingredients, incomplete/partial formulations, failure to account for food intake including known under-consumed nutrients, excessive heavy metal content, improper delivery medium (e.g. gummies, liquids, powders, etc.), weak absorbing or functional vitamin or mineral forms, lack of third-party testing for label accuracy and ingredient purity, lack of formula synergy with other necessary supplements (e.g. extra calcium, vitamin D, VM dependent anti-oxidants, etc.). Most notably is the fact that DTC products are not tied to properly trained practitioners who are responsible for their clients' health and fitness goals who often correctly integrate MVM with exercise and meal planning into personal/group training programs, i.e. holistic fitness programming and implementation.⁶³

All these issues are addressed in dotFIT formulations, manufacturing, testing and individual recommendations, offering the highest potential for achieving desired VM health support outcomes when compared to other available MVM formulas or a non-supplemented state.

Formulation and Recommendations Overview

The dotFIT multivitamin and mineral supplement formulas (MVM) and recommendation criteria were established to solve for obstacles that might detour anyone from using a daily complete vitamin and mineral formula to properly fill the well-known vitamin and mineral gaps left from food intake alone.^{3,4,5,6,7,8,9,64,65,66,67,68} The overall design solves for safety and efficacy controversies, the ability to make educated but simple inexpensive choices and compel the endorsement of virtually all health and fitness practitioners to unambiguously recommend a daily low dose MVM to complement all typical food diets so that the VM content from food is corrected to achieve the Recommended Dietary Allowances (RDA) or Adequate Intakes (AI) when RDAs are unknown, while remaining significantly below the Tolerable Upper Limit (UL) or No Observed Adverse Effect Level (NOAEL)^{1,3,6,10} (see Table 2). Further, because the dotFIT MVMs follow practitioner product guidelines, this united practitioner recommendation would be lifelong starting with the established practice by health and medical institutions that prescribe a prenatal MVM ^{69, 70, 71, 72, 73, 74, 75} and continue uninterrupted throughout life.¹

dotFIT MVM formulas, Manufacturing and Recommendations Solve for:

- Distancing the practitioner and end user from the well-known mislabeling, safety (hidden drug spiking, heavy metal contamination, etc.)^{76, 77, 78, 79, 80, 81, 82, 83, 84} and efficacy (under-formulation)^{85, 86, 87, 88, 89, 90, 91, 92} problems associated with purchasing through standard consumer dietary supplement channels including mass retailers and internet sites while also shielding them from bogus supplement reviews⁹³ and false or inflated claims^{84,88,89, 94, 95, 96, 97}
 - "From 2007 through 2016, 776 adulterated dietary supplements were identified by the FDA and 146 different dietary supplement companies were implicated. Most of these products were marketed for sexual enhancement (353 [45.5%]), weight loss (317 [40.9%]), or muscle building (92 [11.9%]), with 157 adulterated products (20.2%) containing more than 1 unapproved ingredient. The most common adulterants were sildenafil for sexual enhancement supplements (166 of 353 [47.0%]), sibutramine for weight loss supplements (269 of 317 [84.9%]), and synthetic steroids or steroid-like ingredients for muscle building supplements (82 of 92 [89.1%]). In 2014-2016, 117 of 303 adulterated samples (38.6%) were identified through online sampling and 104 of 303 (34.3%) were identified through the examination of international mail shipments"⁷⁸
 - Consumer Labs reported in 2015 that the FDA found 62% of the 483 dietary supplement manufacturing facilities failed their inspections in 2014 with an average of 6 infractions at each facility. These were for



noncompliance with the current Good Manufacturing practices (cGMP) which all are required to follow. It is noteworthy that only a handful of manufactures were inspected, i.e. a small number of the total U.S. manufactures, meaning the problem is widespread.⁸¹

- Centrum Multivitamin faced a lawsuit over false health benefits. It was discovered that Centrum multivitamin products carried deceptive claims on their labels that they support "energy and immunity," "heart health", "eye health," "breast health, "bone health" and "colon health. In actuality, the doses of the health support ingredients were far below what clinical trials had shown to be needed to back the support claims.⁹⁰ Bayer's One-A-Day MVM faced the same legal actions⁸⁹
- Denham et al. found that 80% of supplements purchased in four mass retailers did not contain the label ingredients or worse, contaminated with drugs including steroids and amphetamines⁸²
- ⁹⁸ 16 of the 42 multivitamins tested by Consumer Labs failed label claims ⁹⁸
- Keeping people from VM/nutrient overages common with indiscriminate use, ^{99, 100, 101} i.e. keep users below the UL no matter the VM content of typical diets or use of other dotFIT supplements. This is known as protecting and maintaining the VM (nutrient) "safe and recommended nutrient range" (SRNR) ¹⁰² published as the Dietary Reference Intakes (DRIs) and described above³
 - MVM recommendations are synergistic with other dotFIT supplements (all dotFIT supplement formulas are based on the use of dotFIT MVM, and typical western diets.^{11,12,36,78, 103, 104, 105, 106, 107, 108} All supplements must also have standalone efficacy in case someone is not using the MVM [see individual product formulations in their respective sections online in the Practitioner Dietary Supplement Reference Guide (PDSRG)].
- Proper health screening to avoid known medical contraindication
 - Medical questionnaire algorithms are based on current <u>Natural Medicines Data</u> on disease, drug and supplement interactions also captured in the PDSRG's individual supplement documents.
- Third-party tested for label accuracy and unwanted chemicals/metals common with mass products^{76,77,78,79,80,81,82,83,84,85,94,95,96,97, 109}
 - NSF Certified for Sport (NSFCS), Health Canada, etc. Information about manufacturing is available here: <u>Product Manufacturers & 3rd Party Testing</u>
- NSF Certification for Sport (<u>NSFCS</u>) to protect drug tested athletes from banned substances
- One daily formula for most consumers to ease compliance^{1*}
 - Contains all known under-consumed nutrients and the right amount of other VM known to be potentially low (including high dose Vitamin D) among those with various food intakes, therefore, correcting food alone VM levels to the desired "RDA range" and eliminating the need for separate individual or other combination VM formulas unless necessary for clinical purposes^{3,6,7,8,10,11,12,65,67,103,104,105,106,107}
- Controlled delivery: ingredient release patterns to help maintain daily maximum VM cellular activity
 - VM daily requirements are based on an average of the body's VM usage throughout an entire day, not immediate use, meaning if your MVM supplement releases all of its contents quickly after ingestion (common in consumer/mass market supplements), the amounts overwhelm the body's ability to utilize them in their respective VM-dependent systems forcing an excretion of the immediate unusable/unstorable excesses,^{2,4} thus depriving the cells of otherwise full capacity operation throughout the day when VMs are released in the time-dependent quantities the cells can use from hour to hour.^{110, 111, 112} In other words, you do not want to have to take a smaller dose of VMs every hour or two as your cells use them, forcing you to take at least 10 small MVM pills spread evenly throughout the day to meet your daily (RDA) needs. Using pharmaceutical control release technology, ^{113, 114, 115} you can get your complete daily dose in



a single pill (or two depending on size or extra calcium needs) because it's manufactured to release the VM in the increments the cells can use allowing continually supported VM dependent systems.^{1, 116, 117}

- Proper age, activity, size and gender dosing
 - Ages 2-11 yrs: <u>KidsMV</u>
 - All 12-17 yrs: One (1) <u>ActiveMV</u>
 - Women 18-50 yrs: Women'sMV
 - Males 18-50 yrs: Two (2) <u>ActiveMV</u>
 - All hard training male and female athletes 18-65 yrs: Two (2) <u>ActiveMV</u>
 - 50+ yrs: <u>Over50MV</u> except athletes using ActiveMV;
 - o 65+ yrs: <u>Over50MV</u>
 - Vegan/VegetarianMV adult alternative: VeganMV
- Full peer-review referenced evidence-based VM ingredient, dosing, forms and recommendation support contained in respective sections of the PDSRG and made available to all.

*Calcium and potassium present the only caveat to a single MVM because if they're needed, the amounts generally would not fit in an acceptable pill size along with the other VMs. While impossible to quantify/validate all the individual VMs content of your foods (unless testing each food immediately before consumption), calcium and potassium food content are relatively easy to discover particularly since the inception of new labeling laws. Therefore, the proper formulations would leave these two minerals out, allowing persons to add separately only if needed, which a quick glance at one's diet/labels can determine. Additionally, dotFIT protein powders contain ~200 mg of calcium and 300 mg of potassium per serving.

Further Enhancement Details

Formulation Considering Food Intake & Possibility of Other Supplement Use

There is a safe and recommended nutrient range (SRNR) for vitamins and minerals established by scientific experts and published in the Dietary Guidelines for Americans (DGA). The known SRNR is within the DRIs defined in Table 1.³ Therefore, the appropriate MVM would contain a population's known under consumed nutrients including unidentifiable/unknown lapses of any essential VMs (thus ~19-22 VMs), in amounts that correct nearly all VM nutrient gaps without exceeding ULs or NOAELs, regardless of an individual's dietary pattern, satisfying the population needs of the vast majority of modern western nations. These VM supplement amounts needed are calculated from the data (e.g. food intake including fortification, DRIs, etc.) shown in Table 2, with the resulting VM supplement range necessary to correct virtually everyone's VM RDA gaps (satisfying the above criteria) being displayed in the second to last column.

Table 2 – Dietary Reference Intakes, Mean Food Intakes and Resulting VM Supplement Dosages

Data gathered from multiple data collection sources based on the U.S. population greater than 4 years of age.

- Mean food intake^{2,3,6,7,8,65,67,103,104,105}
 - This does not reflect the high percentages of the population below the VMs EARs/RDAs for many VM as shown in Figure 1. It is used here to give a baseline value to food's VM content to err on the side of caution with supplementing
- Percentage of people under the RDA and EAR^{3,6,7,8,103, 118}
- Dietary Reference Intakes (RDAs, AIs, EARs, ULs), LOAEL and NOAEL^{3,106,107}



Figure 2 - Updated 2015-2020 DGA Report Supporting Table 2 1,3,6,7,8,103,118

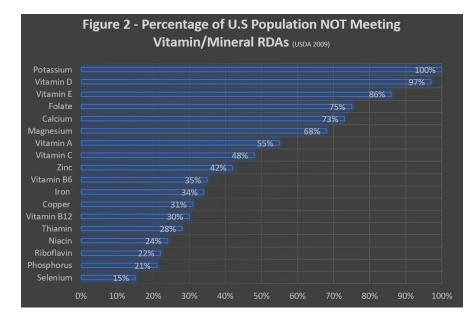


Table 2 – Dietary Reference Intakes, Mean Food Intakes and Resulting VM Supplement Dosages

Micronutrient	Mean Daily Intake (Food +Fortification) ⁹	RDAs #Als	ULs	LOAEL (L) NOAEL (N)	Mean Food- RDA Gap	Mean Food- UL Gap	Supplement Low-High Range ¹	% <rda %<ai# %<ear+< th=""></ear+<></ai# </rda
Preformed Vitamin A (PVA) ² 1 IU retinol = 0.3 μg Retinol activity equivalent (RAE) 1μg=3.33 IU	621µg RAE	700-900µg RAE	3000µg	L-14,000 μg N -3,000μg	200μgRAE	2,350µg	500-1000μg ΡVΑ*	55 +43
*β-carotene as Vitamin A substitute/add ³	<2mg (4.5-6 mg =900 μg Retinol)	1IU from food=.05μg Retinol; 2IU supps=.15μg	N/A	N/A	N/A	N/A	1500IU- 2500IUs ³	N/A
Vitamin D 1µg=40IU	4.9µg	15-20µg	100µg	N-250µg ⁴	10-15µg	90µg	20-40µg	97 *94
Vitamin E (α-tocopherol) 1 IU=.67mg d- alpha- tocopherol	7.4mg	15mg	1000mg⁵	L- 500mg/kg	7-8mg	990mg	10-250mg	86 *86
Vitamin K	85.2µg	#90-120µg	ND	ND	5-35µg	N/A	35-100µg	[#] 70
Vitamin B1 Thiamine	1.6mg	1.1-1.2mg	ND	ND	0	N/A	1-10mg	28 +4-7.2
Vitamin B2 Riboflavin	2.2mg	1.1-1.3mg	ND	ND	0	N/A	1.3-5mg	22 +2-3
Vitamin B3 Niacin	24.7mg	14-16mg	35mg⁵	L-50mg	0	N/A	10-30 ⁵	24 †1-2
Vitamin B5 Pantothenic acid	4-6mg	#5mg	ND	ND	0-1	N/A	2-5mg	ND

Practitioner Dietary Supplement Reference Guide

This information is educational material for dotFIT certified fitness professionals. This literature is not to be used to imply that dotFIT products may diagnose, cure or prevent disease.



Micronutrient	Mean Daily Intake (Food +Fortification) ⁹	RDAs #Als	ULs	LOAEL (L) NOAEL (N)	Mean Food- RDA Gap	Mean Food- UL Gap	Supplement Low-High Range ¹	% <rda %<ai<sup># %<ear⁺< th=""></ear⁺<></ai<sup></rda
Vitamin B6	2.0mg	1.3-1.7mg	100mg	N-200mg	0	98mg	2-10mg	35 †10-15
Vitamin B7 Biotin	35-70µg	#30µg	ND	ND	0	N/A	30-100µg	ND
Folate	542µg	400µg	1000µg ⁵	L-5000µg	0	500µg	200-400µg⁵ (not incl. pregnancy)	75 ⁺9-15
Vitamin B12	5.3µg	2.4µg	ND	ND	0	N/A	2-30µg	30 +2-4
Choline	275-400mg (~315mg)	#425-550mg	3500mg	L-7500mg	100- 250mg	3000mg	250-450mg	[#] 92 ⁺N/A
Vitamin C	70-84mg	75-90mg	2000mg	L-3000mg	10-20mg	1900mg	100- 1000mg	48 +40
Calcium	850mg	1000- 1200mg	2000- 2500mg	L-5000mg	150- 350mg	1150mg	0-1000 ⁷	73 ⁺49
Chromium	23-50µg	#25-30µg	ND	ND	5µg	N/A	50-100µg	ND
Copper	1.0-1.6mg	900µg	10mg	N-10mg	0	8.5mg	.5-1gm	31 †4.5
Fluoride	N/D	#3-4mg	10mg	N-10mg	N/A	N/A	Fortification only	N/A
Iodine	138-353µg	150µg	1100µg	L-1700µg	0-20µg	7-800µg	25-100µg	ND
Iron	10-16mg	8-18mg	45mg	L-70mg	0-8mg	30mg	5-15mg	34 *8
Magnesium	280mg	320-420mg	350mg⁵	L-360 ⁵	5-250mg	N/A ⁵	200-300mg	68 ⁺52
Molybdenum ⁶	N/A	45µg	2mg	N-900µg	N/A	N/A	N/A	N/A
Manganese ⁶	1.8-2.3mg	#1.8-2.3mg	11mg	N-11mg	0	0	N/A	N/A
Phosphorus	1350mg	700mg	3-4gm	N-10.2gm	0	8gm	0-200mg	21 †1.5
Chloride ⁶	N/A	#2.3gm	3.6gm	ND	N/A	N/A	N/A	N/A
Potassium	2600mg	#4.7gm	ND	ND	2000mg	N/A	0-2000 mg ⁷	100 †100
Selenium ⁸	109µg	55µg	400µg	N-800µg	0 ⁸	300 µg	50-75μg ⁸	15 †1
Zinc	12mg	8-11mg	40mg	L-60mg	0	28mg	10-15mg	42 +12
Sodium	3,433mg	#1500mg	2300mg	ND	-1200mg	-1200mg	None	ND

¹Low based on most anyone achieving RDAs; highs covering sub-populations variant nutrient metabolism (e.g. bioavailability or functional availability differences, etc.), age resistance and/or strong evidence that higher levels may benefit a majority with no downside to others - but total intakes always below the ULs

² As preformed vitamin A only (1 IU is the biological equivalent of 0.3 mcg retinol, or of 0.6 mcg beta-carotene)

³ 1 IU from supplements = 0.15 mcg RAE;1 IU from food = 0.05 mcg and converted to vitamin A only as needed (no known toxicity except to long-term smokers)

⁴ EFSA Established NOAEL (Scientific Opinion on the Tolerable Upper Intake Level of vitamin D EFSA Panel on Dietetic Products, Nutrition and Allergies (NDA)

⁵ ULs applies to supplemental amounts only

⁶ No evidence of more needs than from food thus no applicable supplement data

⁷ If low in diet, generally requires a separate supplement based on pill size



⁸ Soil variability and tight safe effective range requires a minimum supplement amount ⁹ US mean Intake, thus does not discount the percentage of people under the RDA/EAR

Range for Maximum Benefits (Figure 3)

Readers are reminded that because of the synergy of essential nutrition throughout all phases of life, vitamins and essential minerals are dependent on each other in all areas of metabolism and therefore insufficiencies of a single vitamin or mineral can cause a negative domino effect, albeit overtime – i.e. insidious health risk effects.¹

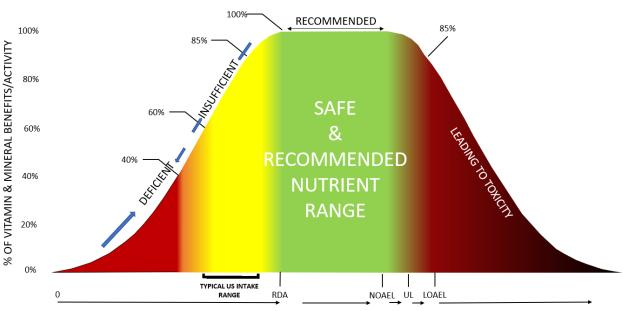
The SRNR is depicted below using the data from Table 2 and shows potential overall cellular functioning benefits at different VM concentrations ranging from deficiency to recommended. Typical known U.S. intakes from food alone are shown in the yellow area, and depending on the vitamin or mineral, reach about 40-85% benefits if the RDA is 100%. The "sweet-spot" is shown in green, which, based on the DRIs would be the ~RDA to slightly below the NOAEL and definitely below the UL. Maintaining this sweet spot should be a lifelong goal and entirely possible using properly designed formula incorporating the above criteria to fill in the known gaps, depicted as an average by the white area.

Figure 3 Definitions

- Nutrient (vitamins and essential minerals [VM]): a substance that provides nourishment essential for growth and the maintenance of life
- VM deficiency: gross under-consumed nutrient leading to overt symptoms that left untreated (repletion) will cause eventual sickness or death
- VM insufficiency: nutrient intakes below the RDA or Estimated Average Requirement (EAR) that left untreated (repletion), may not have overt symptoms, but insidious outcomes related to short and long-term development and health such as disease manifesting so gradually, it would be established before becoming evident, thus likely irreversible.
- **RDA:** Recommended Dietary Allowance the dietary intake level that is sufficient to meet the nutrient requirement of *nearly all (97 to 98 percent) healthy* individuals in a particular life stage and gender group.
- Al: Adequate Intake a recommended intake value based on observed or experimentally determined approximations or estimates of nutrient intake by a group (or groups) of healthy people that are assumed to be adequate—used when an RDA cannot be determined.
- UL: Tolerable Upper Intake Level the highest level of nutrient intake that is likely to pose no risk of adverse health effects for almost all individuals in the general population.
- **NOAEL:** No Observed Adverse Effect Level the highest concentration or amount/dose of a substance found *NOT* to cause an adverse reaction.
- **LOAEL:** The Lowest Observed Adverse Effect Level the lowest concentration or amount/dose of a substance found to cause an adverse reaction.







VITAMIN & MINERAL INTAKE CONCENTRATION

- Green = DGA established goal (~RDA to below NOAEL/UL) for intake of vitamins and minerals to maximize benefits including long term health (100% VM activity)
 - Virtually no one achieves through food alone
- Yellow = Insufficient range for many VM thus decreased benefits allowing potential for insidious outcomes related to short and long-term development and health (~60-85% VM activity)
 - Current average U.S. intake of VM from food alone including fortified foods
- Orange = Deficient through insufficient leading to overt and insidious health outcomes respectively unless treated (40-60% VM activity)
 - $_{\odot}$ VM intake of lowest quartile of the U.S. population when compared to the Healthy Eating Index (HEI) 119
- Red = Deficient leading to death if not corrected (<40% VM activity)
 - Uncommon in western developed nations

Formulas by Age, Gender and Activity

As described above, the same micronutrient supplement criteria (e.g. food intake, correction to RDA safety range, etc.) would be used for all genders and age groups with established RDAs and part of all dotFIT individual MVM formulations:

- Pre-conception through breastfeeding: existing prenatal formulas containing complete VM not just folate or lesser combinations
- Infants <1 year: existing complete CVM liquid formulas following breastfeeding or immediate use because of no breastfeeding
- 1-3 yrs: approximately 1/2 of the same CVM formula for 4-11 yrs. (everyone ends in desired range as shown in the KidsMV formula and recommendation
- 12-17 yrs: slightly less than a standard adult formula



• 18+ yrs: small variances in amounts primarily based on size/activity but mostly standardized

Here are the lifelong (womb to tomb) MVM recommendatons (also shown in Table 3)

- Trying to conceive or pregnant: Prenatal vitamin
- After birth, children are either breast feeding or drinking infant formula. If it's the former then they're getting their MVM from the mother's prenatal vitamin through breast milk since she takes that until breastfeeding stops. If not breast feeding, the MVM is in the infant formula as the milk-based formula will be fortified with vitamins and minerals and therefore it is the baby's MVM until they develop teeth. At 2 yrs of age (providing they have acceptable teeth) they start using the dotFIT chewable (Kid's MV) and from then on:
- 2-4 yrs: take 1 dotFIT Kid's MVM
- 4-11 yrs: take 2 dotFIT Kid's MVM (1 with AM meal and 1 with PM meal)
- 12-17 yrs: take 1 dotFIT Active MV
- 18-50 yrs: all men and all competitive athletes (male and female), take 2 dotFIT Actives (1 with AM meal; 1-PM) as long as strenuously competitive until age 65 (otherwise after 50, switch to 1 dotFIT Over 50MVM)
- Women 18-50 yrs: if not "very active," such as at the level of competitive sport (i.e. extended daily training periods) all women take 1-dotFIT Women's MVM
- 51+ yrs: All take 1 dotFIT Over50MV unless using Active until 65 as described above
- 65+ yrs: All take 1 dotFIT Over50MV

These recommendations are the basis of the algorithm in the dotFIT Nutrion program software to make recommendatons easy for our practitioners/trainers and shown in Table 3, mindful the formulations' ingredient amounts fall within the "supplement low-high range" calculated from Table 2. Clients simply answer the quick Q&A and the program recommends the proper MVM. (See respective dotFIT MVM sections for detailed formulations).

Table 3 - dotFIT MVM Recommendations by Age, Gender and Activity

Multivitamin and Mineral Formula	ActiveMV (1 tablet)	ActiveMV (2 tablets)	Women's MV	Over50MV	KidsMV
Males/Females: 2-4 yrs					1 chewable
Males/Females: 5-11 yrs					2 chewables
Males: 12-17 yrs	Х				
Males: 18-50 yrs <150 lbs with no to light exercise only	х				
Males 18-50 yrs All others (≥ 150 lbs or athletes and intense exercisers)		x			
Males: 51-64 yrs All not engaged in intense training/exercise				х	
Males: 51-64 yrs Intense athletes/exercisers		x			
Males: 65 yrs+				х	
Females: 12-17 yrs	х				

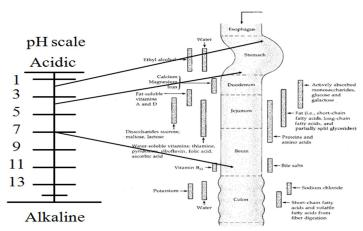


Multivitamin and Mineral Formula	ActiveMV (1 tablet)	ActiveMV (2 tablets)	Women'sMV	Over50MV	KidsMV
Females: 18-50 yrs All not engaged in intense training or exerciser			х		
Females: 18-50 yrs Intense athletes/exercisers		х			
Females: 51-64 yrs All except below				х	
Females: 51-64 yrs ≥150 lbs Intense athletes/exercisers		х			
Females: 65 yrs+				х	

Delivery System

dotFIT multivitamin and mineral formulas (MVMs) are prepared using pharmaceutical technology known as hydroxypropylmethylcellulose (HPMC), a form of cellulose within the coating to control the VM release patterns.^{120, 121, 122} HPMC allows the continuous release of a product's ingredients as the compound moves down your digestive tract.¹²³ The pH in the gastrointestinal (GI) tract becomes less acidic the further downstream and offers release points when using HPMC (Figure 4).^{124, 125}

Figure 4 – pH of the GI Tract and Areas of Release Using HPMC



Areas of release (duodenum-ileum) using hydroxypropylmethylcellulose (HPMC) a form of cellulose, within the coating. ¹¹⁸⁻¹²³

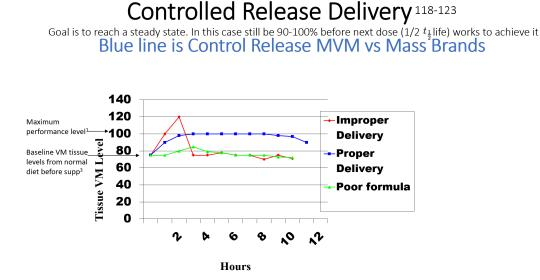
Vitamins and minerals protected thru stomach with release staring at a pH of ~3-4 and continues thru ~7



Controlled Release Tablets versus Standard Consumer MVM Products

The consumer market for MVM products contains many formulas with different delivery systems such as tablets, capsules, chewables, liquids, gummies, powdered, etc. Each non-traditional form (e.g. liquid, ¹²⁶ powder, ¹²⁷ gummy^{128, 129})¹³⁰ is focused on the consumer experience related to ease of ingestion, taste and/or price. These problems inherent in these flawed VM delivery systems primarily include: 1) ingredients not protected through stomach acid where there is little to no absorption; 2) weaker ingredient stability and formula dosage uniformity; 3) easy to over or under dose; 4) undesired release pattern – i.e. all upon ingestion. Therefore, as appealing as these products may sound (or taste), they are less effective in overall VM tissue delivery especially if they contained all necessary VMs. Thus, what may be good marketing, turns out to be lacking in science.^{126,127,128,129,130} All these issues can be solved using a pill form. Like most pharmaceutical drugs where proper ingredient release is critical, a correctly tableted MVM formula offers the greatest potential to protect and control the ingredients release patterns so that they properly survive gastrointestinal transit, including the harsh pH of the stomach, to arrive in proper quantities to their target tissues. ^{131, 132, 133, 134, 135, 136, 137, 138} Therefore, dotFIT MVM formulas utilize this same effective drug delivery technology to protect and release the VMs throughout the GI tract so they arrive at their target destinations in usable increments throughout the day.^{113,114,115,116} As opposed to other MVM formulations, the dotFIT MVM formula's goal is always to keep the body's vitamin and mineral dependent systems at recommended levels.^{110,111,112, 139} mindful that VMs are involved in the functional performance of virtually all body systems.^{1,2,4} Figure 5 depicts the goal actions of dotFIT control released MVM formulas versus standard commercial brands.

Figure 5 – Controlled Released Delivery of dotFIT MVM Formulas



VM Forms

Absorption of vitamin and minerals into the body depends on multiple factors as described in the opening article¹ including food forms of VM.^{2,4} Animal forms are generally more readily absorbed than plant VMs because following ingestion, animals can convert and even manufacture plant based VMs into more usable human forms such as hemeiron ^{140, 141, 142} and vitamin B12, ^{143, 144} and animal consumption transfers the more bio-available or functional form to the consumer.^{2,4,144, 145} Therefore, ideally prepared MVM supplementation would contain the more metabolically active forms (e.g. vitamin co-enzyme, mineral salts, etc.) and/or bioavailable VM structures, thus not having to rely as much on the body converting a less active VM source to the usable form.^{2,4,144} Although nothing can take the place of the overall synergistic effect of vitamins and minerals with other important food components (e.g. flavones, fibers,



amino acids, fatty acids, etc.) from healthy consumed foods, pre-prepared VM forms explain why often times vitamins or minerals from supplements are better absorbed/utilized than food sources as the proper (more active) forms can overcome common digestive/nutrient extraction problems including aging, dietary fiber intake, or lack of the body's ability to convert a food form vitamin or mineral to the desired needed form necessary to overcome a deficiency or insufficiency. ^{146, 147, 148, 149, 150, 151, 152, 153, 154, 155, 156}

The vitamin and mineral ingredient forms in the dotFIT MVM's are the known more active forms the body uses as compared to forms commonly incorporated in "non-practitioner products." (i.e. mass-market retail).^{2,4,88,89,90,144, 157, 158, 159} This means the ingredients have a higher potential to be "functionally absorbed," not simply available or bioavailable to be absorbed including less nutrient antagonism. ^{160, 161, 162, 163, 164} Bioavailability is only an ingredient's potential absorption into the body. ¹⁶⁵ Functionally available forms are what gets into the area of action; i.e. it is functionally absorbed to produce the desired effect in the target tissues. ^{146, 166, 167, 168} Additionally, for some nutrients, equal absorption does not mean equal biological effects because the nutrient sources are chemically different, resulting in differences in nutrient activity, including areas of action. ^{169, 170, 171, 172, 173, 174}

All this said, the reader is warned that there is much unsubstantiated hype or marketing around which forms of the individual vitamins and minerals are best. In the final analysis, and far more important to the desired outcome of CVMS, is that the total individual vitamin and mineral amounts are set at diet RDA correction levels (known VM shortages/under-consumed) as long as the vitamins and minerals in the supplement are prepared in their commonly known active forms or salts as the RDA accounts for varied bio-availability.^{3,158,159, 175, 176, 177}

Notable VM Form Enhancements Compared to Common Mass Consumer Brands

*Readers are referred to the article titled, "*Vitamin and Mineral Supplementation in Human Health—A Case for Public Policy" *for individual vitamin and mineral functions, forms related to proper absorption, transport and final VM dependent system destination and actions.*¹

General VM structural improvements over mass produced MVM products include, but are not limited to:

- Both preformed (acetate) and provitamin A (beta-carotene)
 - Each has unique and mutual functions ¹⁷⁸ and both forms help overcome human variances in betacarotene conversion ^{179, 180, 181, 182, 183}
- Vitamin B12 (Cyanocobalamin and methylcobalamin)
 - Two distinct metabolic pathways^{172, 184, 185}
- Vitamin C as calcium ascorbate and ascorbic acid
 - Buffering effect while maximizing dose¹⁵⁹
- Vitamin E as alpha tocopherol
 - Most common functional form found in the body¹⁶³
- Vitamin K1 (phytonadione) and K2 (menaquinone)
 - Unique primary co-factor destinations^{139,167,174, 186,, 187, 188, 189, 190, 191}
- Zinc as citrate
 - Higher functional availability than oxide¹⁵⁸
- Magnesium as both oxide and citrate
 - More functionally available for the many different magnesium dependent systems, than a single form^{156,164, 192}
- Iron as ferrous fumarate
 - Low dose with higher bioavailability^{155,162}



Summary

The dotFIT MVM products are formulated and third-party tested to give the user the best available solution for complementing their diet, within all life stages and activity levels to achieve the Dietary Guidelines for Americans' (DGA) established recommended vitamin and mineral intake that would continue to promote health. The dotFIT MVM design criteria including recommendations is to solve for the regular shortcomings of the common consumer channel MVM products (direct to consumer [DTC]) such as insufficient ingredient amounts, incomplete/partial formulations, failure to address food intake including known under-consumed nutrients, excessive heavy metal content, improper delivery medium, weak absorbing or functional vitamin or mineral forms, absence of third-party testing for label accuracy and ingredient purity, and lack of synergistic design with additional necessary supplements (e.g. calcium, vitamin D, VM dependent anti-oxidants, etc.). Additionally, DTC products are not tied to properly trained practitioners. Along with solving the safety and efficacy controversies, the overall design allows everyone the ability to make educated but simple inexpensive choices and compel virtually all health and fitness practitioners to unambiguously recommend a daily low dose MVM to complement typical food diets so that the VM content from food is corrected to achieve the Recommended Dietary Allowances (RDA) or Adequate Intakes (AI) when RDAs are unknown, while remaining significantly below the Tolerable Upper Limit (UL) or No Observed Adverse Effect Level (NOAEL).

Unique Features

- Contains the population's known under-consumed VMs along with the others necessary to satisfy unidentifiable/unknown lapses of VM (thus ~19-22 VMs) including choline and high dose Vitamin D3
- Formulas designed to correct nearly all VM gaps to the goal "RDA range" at all life-stages and activity levels without exceeding ULs (or No Observed Adverse Effect Level [NOAEL]), regardless of an individual's acceptable caloric intake level, satisfying the vast majority of our modern western nations' populations, i.e. proper age, gender and activity dosing with total VM intake compliant with DRIs
- Formulas consider food intake and other supplement use to prevent overages based on Uls, i.e. synergistic with all dotFIT products such as when supplemental calcium or antioxidants (vitamin and/or mineral as co-factors/activity) are necessary—all products are based on the use of a dotFIT MVM to stay within the established safe and recommended nutrient range
- VMs are in their active bioavailable and functionally available forms, ratios and strengths to achieve desired functional target tissue activities throughout the day
- Controlled-release delivery systems to achieve desired daily VM levels and help prevent tissue over-saturation and losses
- Manufactured in a regularly inspected NSF certified facility, in compliance with enforced Good Manufacturing Practices (GMPs) exclusively for dotFIT, LLC.
- Third-party tested including the Active and Vegan MVM being NSF Certified for Sport which ensures it is free of banned substances
- Full peer-reviewed referenced and evidence-based VM ingredient, dosing, forms and recommendation support contained in respective sections of the Practitioner Dietary Supplement Reference Guide (PDSRG) and made available to all

Precautions

dotFIT multivitamin and mineral formulas are considered safe for the general population at the proper dosage as described in Table 2.¹⁹³ Given the risk-to-benefit ratio, the long-term use of dotFIT multivitamin and mineral formulas is much safer than consuming the typical American diet without nutrient augmentation^{1,3,6,12}



Contraindications

dotFIT multivitamin and mineral formulas are contraindicated in pregnancy. Women who are pregnant or trying to conceive should use a prenatal formula. Lactating women should use the Women's MV formula unless advised otherwise by a physician. Because of the iron content, except for the Over50 MVM, which does not contain iron, the dotFIT multivitamin and mineral formulas are contraindicated for those with hemochromatosis (an inherited disease that leads to iron-overload, affecting 0.5 percent of the population ¹⁹⁴) or other rare iron related conditions ¹⁹⁵ and for anyone suffering adverse reactions to any of the supplement's ingredients. Smokers should avoid too much supplemental beta-carotene because 20-30 mg/d (~33,000 IU-50,000 IU) is associated with an increased risk of lung cancer, whereas former smokers appear to be unaffected. ¹⁹⁶ The dotFIT MVM contain 2500I Us of beta-carotene or less except the VeganMV, which contains 10,000 IUs. The dotFIT MVM contain vitamins K and E at values below amounts associated with contraindications when using blood thinning medications (e.g. Warfarin/Coumadin), but persons using this type of medicine should consult their physicians before use of any supplements containing vitamin K and E. ^{197, 198}

Adverse Reactions

None known or reported in clinical research. ¹⁹⁹

Upper Limit/Toxicity

See Table 2 for a list of known ULs, NOAELs and LOAELs for individual vitamin and minerals in the dotFIT MVM formulas. All VMs in these formulas are below the UL and NOAEL/LOAEL and remain so when added to VMs from typical diets including fortified foods.^{2,3,6,7,8,65,67,103,104,105,106,107,118}



References

¹ Spruce, Titchenal. Vitamin and Mineral Supplementation in Human Health – A Case for Policy. 2019. Ahead of publication; Available upon request. Contact editor at <u>katbarefield@gmail.com</u>

² Martin Kohlmeier, Department of Nutrition, UNC. Nutrient Metabolism, Structures, Functions and Genes, Second Edition. 2015 Elsevier Ltd. Chapter 9-12. ISBN: 978-0-12-387784-0

³ U.S. Department of Health and Human Services and U.S. Department of Agriculture. 2015–2020 Dietary Guidelines for Americans. 8th Edition. December 2015. Available at <u>http://health.gov/dietaryguidelines/2015/guidelines/</u>. Chapter 2 (section 3). Shifts Needed To Align With Healthy Eating Patterns. A Closer Look at Current Intakes and Recommended Shifts.

⁴ Nix, Staci. Williams' Basic Nutrition and Diet Therapy, 15th Edition. 2017 Elsevier Inc. Part 1, Chapters 7-8 Vitamins & Minerals. ISBN: 978-0-323-37731-7

⁵ USDA United States Department of Agriculture. Center for Nutrition Policy and Promotion. <u>https://www.cnpp.usda.gov/hei-scores-americans</u>

⁶ Jeffrey B. Blumberg, Balz B. Frei, et al. Impact of Frequency of Multi-Vitamin/Multi-Mineral Supplement Intake on Nutritional Adequacy and Nutrient Deficiencies in U.S. Adults. Nutrients 2017, 9, 849; doi:10.3390/nu9080849

⁷ Troesch B, Hoeft B, McBurney M, Eggersdorfer M, Weber P. Dietary surveys indicate vitamin intakes below recommendations are common in representative Western countries. Br J Nutr. 2012 Aug;108(4):692-8. doi: 10.1017/S0007114512001808. Epub 2012 Jun 13.

⁸ Ward E. Addressing nutritional gaps with multivitamin and mineral supplements. Nutr J. 2014 Jul 15;13(1):72. doi: 10.1186/1475-2891-13-72

⁹ Emma Derbyshire. Micronutrient Intakes of British Adults Across Mid-Life: A Secondary Analysis of the UK National Diet and Nutrition Survey. ORIGINAL RESEARCH published: 19 July 2018. doi: 10.3389/fnut.2018.00055

¹⁰ Verrill L, Wood D, Cates S, Lando A, Zhang Y. Vitamin-Fortified Snack Food May Lead Consumers to Make Poor Dietary Decisions. J Acad Nutr Diet. 2017 Mar;117(3):376-385. doi: 10.1016/j.jand.2016.10.008. Epub 2016 Dec 1

¹¹ Biesalski HK, Tinz J. Multivitamin/mineral supplements: Rationale and safety – A systematic review. Nutrition. 2017 Jan;33:76-82. doi: 10.1016/j.nut.2016.02.013. Epub 2016 Mar 4

¹² Jeffrey B. Blumberg PhD, Hellas Cena MD, PhD, Susan I. Barr, et al. The Use of Multivitamin/Multimineral Supplements: A Modified Delphi Consensus Panel Report. Clinical Therapeutics/Volume 40, Number 4, 2018

¹³ Rogerson. Vegan diets: Practical advice for athletes and exercisers. Journal of the International Society of Sports Nutrition (2017) 14:36 DOI 10.1186/s12970-017-0192-9

¹⁴ Eric T Trexler1, Abbie E Smith-Ryan1* and Layne E Norton . Metabolic adaptation to weight loss: implications for the athlete.
 Trexler et al. Journal of the International Society of Sports Nutrition 2014, 11:7 http://www.jissn.com/content/11/1/7
 ¹⁵ Pons et al. Calorie restriction regime enhances physical performance of trained athletes. Journal of the International Society of

Sports Nutrition (2018) 15:12 https://doi.org/10.1186/s12970-018-0214-2

¹⁶ CL Nunes, CN Matias, DA Santos, JP Morgado, CP Monteiro, M Sousa, CS Minderico, PM Rocha, MP St-Onge, LB Sardinha, and AM Silva. Highly Trained Athletes Do Not Reach Nutritional Recommendations Over the Season. IJSNEM Vol. 28, Suppl 1, 2018 ¹⁷ McClung JP. Iron, Zinc, and Physical Performance. Biol Trace Elem Res. 2018 Aug 15. doi: 10.1007/s12011-018-1479-7. [Epub ahead of print]

¹⁸ Christopher Rosimus. Case Study: The Effect of Nutritional Intervention on Body Composition and Physical Performance of a Female Squash Player. International Journal of Sport Nutrition and Exercise Metabolism, 2018, 28, 279-283

¹⁹ Amy J. Hector and Stuart M. Phillips. Protein Recommendations for Weight Loss in Elite Athletes: A Focus on Body Composition and Performance. International Journal of Sport Nutrition and Exercise Metabolism, 2018, 28, 170-177

²⁰ Leticia Azen Alves Coutinho, Cristiana Pedrosa Melo Porto and Anna Paola Trindade Rocha Pierucci. Critical evaluation of food intake and energy balance in young modern pentathlon athletes: a cross-sectional study. Journal of the International Society of Sports Nutrition (2016) 13:15 DOI 10.1186/s12970-016-0127-x

²¹ Thomas DT, Erdman KA, Burke LM. American college of sports medicine joint position statement. Nutrition and athletic performance. Med Sci Sports Exerc. 2016;48(3):543–68

²² Slater J, McLay-Cooke R, Brown R, Black K. Female Recreational Exercisers at Risk for Low Energy Availability. Int J Sport Nutr Exerc Metab. 2016 Oct;26(5):421-427. Epub 2016 Aug 24.

²³ Christopher Tack, et al. The Physiological Mechanisms of Effect of Vitamins and Amino Acids on Tendon and Muscle Healing: A Systematic Review. nternational Journal of Sport Nutrition and Exercise Metabolism, 2018, 28, 294-311. https://doi.org/10.1123/ijsnem.2017-0267



²⁴Ronald J. Maughan, et al. IOC Consensus Statement: Dietary Supplements and the High-Performance Athlete. International Journal of Sport Nutrition and Exercise Metabolism, 2018, 28, 104-125. https://doi.org/10.1123/ijsnem.2018-0020

²⁵ Kerksick et al. ISSN exercise & sports nutrition review update: research & recommendations Journal of the International Society of Sports Nutrition (2018) 15:38. https://doi.org/10.1186/s12970-018-0242-γ

²⁶ Eric S. Rawson, et al. Dietary Supplements for Health, Adaptation, and Recovery in Athletes. International Journal of Sport Nutrition and Exercise Metabolism, 2018, 28, 188-199. https://doi.org/10.1123/ijsnem.2017-0340

²⁷ Brian J. Rebolledo, et al. The Association of Vitamin D Status in Lower Extremity Muscle Strains and Core Muscle Injuries at the National Football League Combine. Journal of Arthroscopy. April 2018_Volume 34, Issue 4, Pages 1280–1285

²⁸ Hyun Chul Jung, et al. Vitamin D₃ Supplementation Reduces the Symptoms of Upper Respiratory Tract Infection during Winter Training in Vitamin D-Insufficient Taekwondo Athletes: A Randomized Controlled Trial. *Int. J. Environ. Res. Public Health* 2018, *15*(9), 2003; https://doi.org/10.3390/ijerph15092003

²⁹ Maynar et al. Serum concentration of cobalt, molybdenum and zinc in aerobic, anaerobic and aerobic-anaerobic sportsmen. Journal of the International Society of Sports Nutrition (2018) 15:28. https://doi.org/10.1186/s12970-018-0233-z

³⁰ Żychowska et al. Vitamin C, A and E supplementation decreases the expression of HSPA1A and HSPB1 genes in the leukocytes of young polish figure skaters during a 10-day training campJournal of the International Society of Sports Nutrition (2015) 12:9. DOI 10.1186/s12970-015-0069-8

³¹ Buonocore D, et al. Anti-inflammatory Dietary Interventions and Supplements to Improve Performance during Athletic Training. J Am Coll Nutr. 2015;34 Suppl 1:62-7. doi: 10.1080/07315724.2015.1080548.

³² Ahmed Ismaeel, Suzy Weems, and Darryn S. Willoughby. A Comparison of the Nutrient Intakes of Macronutrient-Based Dieting and Strict Dieting Bodybuilders. International Journal of Sport Nutrition and Exercise Metabolism, 2018, 28, 502-508 https://doi.org/10.1123/ijsnem.2017-0323

³³ Beck KL, et al. Dietary Intake, Anthropometric Characteristics, and Iron and Vitamin D Status of Female Adolescent Ballet Dancers Living in New Zealand. Int J Sport Nutr Exerc Metab. 2015 Aug;25(4):335-43. doi: 10.1123/ijsnem.2014-0089. Epub 2014 Nov 10.

³⁴ John Petrizzo, et al. Case Study: The Effect of 32 Weeks of Figure-Contest Preparation on a Self-Proclaimed Drug-Free Female's Lean Body and Bone Mass. International Journal of Sport Nutrition and Exercise Metabolism, 2017, 27, 543 -549. https://doi.org/10.1123/ijsnem.2016-0313

³⁵ Maryam Taghiyar, et al. The Effect of Vitamin C and E Supplementation on Muscle Damage and Oxidative Stress in Female Athletes: A Clinical Trial. Int J Prev Med. 2013 Apr; 4(Suppl 1): S16–S23.

³⁶ Pompano LM, Haas JD, et al. Efficacy of iron supplementation may be misinterpreted using conventional measures of iron status in iron-depleted, nonanemic women undergoing aerobic exercise training. Am J Clin Nutr. 2017 Dec;106(6):1529-1538. doi: 10.3945/ajcn.117.152777. Epub 2017 Nov 1.

³⁷ Woolf K, Manore MM. B-vitamins and exercise: does exercise alter requirements? Int J Sport Nutr Exerc Metab. 2006 Oct;16(5):453-84.

³⁸ Williams MH. Vitamin supplementation and athletic performance. Int J Vitam Nutr Res Suppl. 1989;30:163–91.

³⁹ Paschalis V, Theodorou AA, Kyparos A, Dipla K, Zafeiridis A, Panayiotou G, Vrabas IS, Nikolaidis MG. Low vitamin c values are linked with decreased physical performance and increased oxidative stress: reversal by vitamin c supplementation. Eur J Nutr. 2016;55(1):45–53.

⁴⁰ Lindsy S Kass, et al. The effect of acute vs chronic magnesium supplementation on exercise and recovery on resistance exercise, blood pressure and total peripheral resistance on normotensive adults Journal of the International Society of Sports Nutrition doi:10.1186/s12970-015-0081-z

⁴¹ Ives et al. Effects of a combined protein and antioxidant supplement on recovery of muscle function and soreness following eccentric exercise. Journal of the International Society of Sports Nutrition (2017) 14:21. DOI 10.1186/s12970-017-0179-6
 ⁴² Martinez JA, et al. Physical Activity Modifies the Association between Dietary Protein and Lean Mass of Postmenopausal Women. J Acad Nutr Diet. 2017 Feb;117(2):192-203.e1. doi: 10.1016/j.jand.2016.10.009. Epub 2016 Nov 30.

⁴³ Geiker, et al. Vitamin D Status and Muscle Function Among Adolescent and Young Swimmers. International Journal of Sport Nutrition and Exercise Metabolism, 2017, 27, 399 -407. https://doi.org/10.1123/ijsnem.2016-0248

⁴⁴ Katherine Elizabeth Black, et al. Adding omega-3 fatty acids to a protein-based supplement during pre-season training results in reduced muscle soreness and the better maintenance of explosive power in professional Rugby Union players. European Journal of Sport Science, Volume 18, 2018 - Issue 10 Published Online: 09 Jul 2018

⁴⁵ Uzun A. The acute effect of maximal strength, power endurance and interval run training on levels of some elements in elite basketball players. Life Sci J. 2013;10:2697–701



⁴⁶ Jeffrey B. Blumberg, et al. The Evolving Role of Multivitamin/Multimineral Supplement Use among Adults in the Age of Personalized Nutrition. Review. Nutrients 2018, 10, 248; doi:10.3390/nu10020248 ⁴⁷ Wang DD, Hu FB, et al. Precision nutrition for prevention and management of type 2 diabetes. Lancet Diabetes Endocrinol. 2018 May;6(5):416-426. doi: 10.1016/S2213-8587(18)30037-8. Epub 2018 Feb 9. ⁴⁸ Hansen, Joyanna et al. Nutritional Genomics: Exploration of Personal Genetic Testing in the Classroom Journal of the Academy of Nutrition and Dietetics, Volume 0, Issue 0 March 2019 -in press. DOI: https://doi.org/10.1016/j.jand.2019.02.011 ⁴⁹ https://www.bmc.org/nutrition-and-weight-management/weight-management ⁵⁰ Händel MN, Heitmann BL, Abrahamsen B. Nutrient and food intakes in early life and risk of childhood fractures: a systematic review and meta-analysis. Am J Clin Nutr. 2015 Nov;102(5):1182-95. doi: 10.3945/ajcn.115.108456. Epub 2015 Oct 7 ⁵¹ Peters BS. Verly E Jr. Marchioni DM, Fisberg M, Martini LA. The influence of breakfast and dairy products on dietary calcium and vitamin D intake in postpubertal adolescents and young adults. J Hum Nutr Diet. 2012 Feb;25(1):69-74. doi: 10.1111/j.1365-277X.2011.01166.x. Epub 2011 May 13 ⁵² Goulding, A.; Rockell, J.E.; Black, R.E.; Grant, A.M.; Jones, I.E.; Williams, S.M. Children who avoid drinking cow's milk are at increased risk for prepubertal bone fractures. J. Am. Diet. Assoc. 2004, 104, 250–253 ⁵³ Feskanich D, et al. Milk and other dairy foods and risk of hip fracture in men and women. Osteoporos Int. 2018 Feb;29(2):385-396. doi: 10.1007/s00198-017-4285-8. Epub 2017 Oct 27. ⁵⁴ Marcinow ML, et al. Young Adults' Perceptions of Calcium Intake and Health. Health Educ Behav. 2017 Dec;44(6):898-906. doi: 10.1177/1090198116688439. Epub 2017 Feb 8. ⁵⁵ Mann J. Vegetarian diets. BMJ. 2009;339 ⁵⁶ The Telegraph. Number of vegans in Britain rises by 360% in 10 years. 2016. http://www.telegraph.co.uk/food-anddrink/news/number-of-vegans-inbritain-rises-by-360-in-10-years/. Accessed 08 August 2017. ⁵⁷ Rogerson. Vegan diets: Practical advice for athletes and exercisers. Journal of the International Society of Sports Nutrition (2017) 14:36 DOI 10.1186/s12970-017-0192-9 ⁵⁸ Vici G, Belli L, Biondi M, Polzonetti V. Gluten free diet and nutrient deficiencies: A review. Clin Nutr. 2016 Dec;35(6):1236-1241. doi: 10.1016/j.clnu.2016.05.002. Epub 2016 May 7 ⁵⁹ Fry L, et al. An investigation into the nutritional composition and cost of gluten-free versus regular food products in the UK. J Hum Nutr Diet. 2018 Feb;31(1):108-120. doi: 10.1111/jhn.12502. Epub 2017 Aug 29 ⁶⁰ Choung, Rok Seon et al. Less Hidden Celiac Disease But Increased Gluten Avoidance Without a Diagnosis in the United States. Mayo Clinic Proceedings, January 2017. Volume 92, Issue 1, 30 - 38 ⁶¹ Matthew G. Engel, et al. Micronutrient Gaps in Three Commercial Weight-Loss Diet Plans. Nutrients 2018, 10, 108; doi:10.3390/nu10010108 ⁶² Marra MV, Boyar AP. Position of the American Dietetic Association: nutrient supplementation. J Am Diet Assoc. 2009 Dec;109(12):2073-85 ⁶³ Apex Fitness website/data base 1994-2008 and dotFIT website/data bases 2009-present. The dotFIT program is compliant with North Carolina regulations. The North Carolina Board of Dietetics and Nutrition (NCBDN) provides standards for safe weight control programs. dotFIT has adopted these standards for its online nutrition and fitness program which assures it meets or exceeds the strictest standards in the U.S. for nutrition/weight control programs administered by individuals (e.g. athletic, fitness, personal trainers, etc.) who are not necessarily licensed nutrition professionals such as dieticians. http://www.ncbdn.org/weight control programs/compliant weight control programs/ ⁶⁴ Xiao Gu and Katherine L Tucker. Dietary quality of the US child and adolescent population: trends from 1999 to 2012 and associations with the use of federal nutrition assistance programs. First published November 23, 2016, doi: 10.3945/aicn.116.135095. Am J Clin Nutr. aicn135095 ⁶⁵ Banfield EC, Liu Y, Davis JS, Chang S, Frazier-Wood AC. Poor Adherence to US Dietary Guidelines for Children and Adolescents in the National Health and Nutrition Examination Survey Population. J Acad Nutr Diet. 2016 Jan;116(1):21-7. doi: 10.1016/j.jand.2015.08.010. Epub 2015 Sep 26. ⁶⁶ Florent Vieux, Chloé M. C. Brouzes, Matthieu Maillot, André Briend, Régis Hankard, Anne Lluch and Nicole Dar. Role of Young

Child Formulae and Supplements to Ensure Nutritional Adequacy in U.K. Young Children. Nutrients 2016, 8, 539; doi:10.3390/nu8090539 www.mdpi.com/journal/nutrients

⁶⁷ Moore LV, Thompson FE, Demissie Z. Percentage of Youth Meeting Federal Fruit and Vegetable Intake Recommendations, Youth Risk Behavior Surveillance System, United States and 33 States, 2013. J Acad Nutr Diet. 2017 Apr;117(4):545-553.e3. doi: 10.1016/j.jand.2016.10.012. Epub 2016 Dec 15



⁶⁸ A. C. Looker, C. M. Loria, M. D. Carroll, M. A. McDowell, and C. L. Johnson, "Calcium intakes of Mexican Americans, Cubans, Puerto Ricans, non-Hispanic whites, and non- Hispanic blacks in the United States," Journal of the American Dietetic Association, vol. 93, no. 11, pp. 1274–1279, 1993

⁶⁹ The US Preventive Services Task Force (USPSTF) members, Corresponding Author and Chair: Kirsten Bibbins-Domingo, PhD,MD, MAS. Folic Acid Supplementation for the Prevention of Neural Tube Defects US Preventive Services Task Force Recommendation Statement. JAMA. 2017;317(2):183-189. doi:10.1001/jama.2016.19438

⁷⁰ Procter SB, Campbell CG. Position of the Academy of Nutrition and Dietetics: nutrition and lifestyle for a healthy pregnancy outcome. J Acad Nutr Diet. 2014 Jul;114(7):1099-103. doi: 10.1016/j.jand.2014.05.005.

⁷¹ Viswanathan M, Treiman KA, Kish-Doto J, Middleton JC, Coker-Schwimmer EJL, Nicholson WK. Folic Acid Supplementation: An Evidence Review for the US Preventive Services Task Force: Evidence Synthesis No. 145. Rockville, MD: Agency for Healthcare Research and Quality; 2017. AHRQ publication 14-05214-EF-

⁷² Milunsky A, Jick H, Jick SS, et al. Multivitamin/folic acid supplementation in early pregnancy reduces the prevalence of neural tube defects. JAMA. 1989;262(20):2847-2852.

⁷³ Wolf HT, Hegaard HK, Huusom LD, Pinborg AB. Multivitamin use and adverse birth outcomes in high-income countries: a systematic review and meta-analysis. Am J Obstet Gynecol. 2017 Apr 2. pii: S0002-9378(17)30467-2. doi:

10.1016/j.ajog.2017.03.029. [Epub ahead of print]

⁷⁴ Goh YI, Bollano E, Einarson TR, Koren G. Prenatal multivitamin supplementation and rates of congenital anomalies: a metaanalysis. Journal of Obstetrics and Gynaecology Canada: JOGC [2006, 28(8):680-689] (PMID:17022907)

⁷⁵ Position of the Academy of Nutrition and Dietetics: Micronutrient Supplementation. JOURNAL OF THE ACADEMY OF NUTRITION AND DIETETICS. November 2018 Volume 118 Number 11

⁷⁶<u>https://www.fda.gov/safety/recalls-market-withdrawals-safety-alerts/gadget-island-inc-dba-gear-isle-issues-voluntary-nationwide-recall-dietary-supplements-due</u>

⁷⁷<u>https://www.fda.gov/drugs/drug-safety-and-availability/fda-drug-safety-communication-fda-recommends-against-continued-use-meridia-sibutramine</u>

⁷⁸Jenna Tucker, et al. Unapproved Pharmaceutical Ingredients Included in Dietary Supplements Associated With US Food and Drug Administration Warnings. JAMA Network Open. 2018;1(6):e183337. Corrected on November 30, 2018. doi:10.1001/jamanetworkopen.2018.3337

 ⁷⁹ Cooper et al. Androgen Bioassay for the Detection of Non-labeled Androgenic Compounds in Nutritional Supplements. International Journal of Sport Nutrition and Exercise Metabolism, 2018, 28, 10-18. https://doi.org/10.1123/ijsnem.2017-0018
 ⁸⁰Cohen et al. Four experimental stimulants found in sports and weight loss supplements: 2-amino-6-methylheptane (octodrine), 1,4-dimethylamylamine (1,4-DMAA), 1,3-dimethylamylamine (1,3-DMAA) and 1,3-dimethylbutylamine (1,3-DMBA). CLINICAL TOXICOLOGY, 2017 https://doi.org/10.1080/15563650.2017.1398328

⁸¹ Mike Hall. <u>http://mikeha77.com/fda-finds-problems-at-62-of-supplement-manufactures/</u> April 2015 Consumer Labs website. <u>ConsumerLabs.com</u>

⁸² Bryan E. Denham. Athlete Information Sources About Dietary Supplements: A Review of Extant Research. International Journal of Sport Nutrition and Exercise Metabolism, 2017, 27, 325 -334

⁸³ Attipoe S, Cohen PA, Eichner A, Deuster PA. Variability of Stimulant Levels in Nine Sports Supplements Over a 9-Month Period. Int J Sport Nutr Exerc Metab. 2016 Oct;26(5):413-420. Epub 2016 Aug 24.

⁸⁴ Nounou MI, Ko Y, Helal NA, Boltz JF. Adulteration and Counterfeiting of Online Nutraceutical Formulations in the United States: Time for Intervention? J Diet Suppl. 2018 Sep 3;15(5):789-804. doi: 10.1080/19390211.2017.1360976. Epub 2017 Oct 11.

⁸⁵American Botanical Council. Botanical Adulterants Prevention Program. <u>https://www.nutraingredients-</u>

usa.com/Article/2018/01/12/New-name-for-BAPP-better-outlines-mission-of-program-that-ferrets-out-adulteration. June 2018 ⁸⁶https://www.nytimes.com/interactive/2015/02/02/health/herbal_supplement_letters.html.

https://well.blogs.nytimes.com/2015/02/03/new-york-attorney-general-targets-supplements-at-major-retailers/

⁸⁷ Daniel Lamela, et al. MEASUREMENT OF LEVEL OF BRANCHED CHAIN AMINO ACIDS IN NUTRITIONAL SUPPLEMENTS. Biochemistry and Molecular Biology. Published Online:1 Apr 2015 Abstract Number:559.25

⁸⁸ <u>https://www.nutraingredients-usa.com/Article/2014/08/29/NBTY-sued-over-allegedly-pumping-up-protein-claims-for-whey-product</u> (Durnford et al v. MusclePharm Corp., Case No. 15-cv-00413, N. D. CA.).

⁸⁹ Bayer to Face Lawsuit Over 'One A Day' Disease Claims ~ Newsroom ~ News from CSPI ~ Center for Science in the Public Interest. Despite Bayer's Representations, Its Multivitamins Won't Prevent Breast Cancer, Heart Disease, or Other Conditions, Says CSPI. May 3, 2013



⁹⁰ Center for Science in the Public Interest (CSPI). Centrum Multivitamin Lawsuit Over False Health Benefits Avoided. By: Ricky Allen | Published: July 9th, 2012. Centrum multivitamin products carried deceptive claims on their labels – that they support "energy and immunity," "heart health", "eye health," "breast health, "bone health" and "colon health."

⁹¹ Brown AC. An overview of herb and dietary supplement efficacy, safety and government regulations in the United States with suggested improvements. Part 1 of 5 series. Food Chem Toxicol. 2016 Nov 3. pii: S0278-6915(16)30402-1. doi: 10.1016/j.fct.2016.11.001

⁹² <u>https://www.nutraingredients-usa.com/Article/2015/02/05/Sports-nutrition-companies-differentiating-based-on-quality-</u> <u>transparency</u>

⁹³ <u>https://www.nutraingredients-usa.com/Article/2019/03/04/Supplement-marketer-agrees-to-50-000-settlement-in-case-that-included-bogus-Amazon-reviews?c=MTLz4Ug77HmMxan%2Bvr%2FVQjdha48Ixlu9&p2=&utm_campaign=04-Mar-2019&utm_medium=email&utm_source=newsletter_daily#</u>

⁹⁴ https://www.usatoday.com/story/sports/nfl/2017/01/30/gnc-super-bowl-51-commercial-rejected/97262812/

⁹⁵ <u>https://www.nutraingredients-usa.com/Article/2016/07/15/Herbalife-agrees-to-200-million-fine-restructuring-to-settle-FTC-</u> case

⁹⁶Maguire Herriman, et al. Dietary Supplements and Young Teens: Misinformation and Access Provided by Retailers. PEDIATRICS Volume 1 39, number 2, February 2017: e2 0161257

⁹⁷ Harel et al. The Frequency and Characteristics of Dietary Supplement Recalls in the United States. JAMA Intern Med. 2013;173(10):929-930. doi:10.1001/jamainternmed.2013.379

⁹⁸ <u>ConsumerLab.com</u>. Product Reviews: Multivitamin and Multimineral Supplements Review. June 22, 2019. Retrieved from <u>https://www.consumerlab.com/reviews/multivitamin_review_comparisons/multivitamins/?login=success</u>.

⁹⁹ Deldicque L, Francaux M. Potential harmful effects of dietary supplements in sports medicine. Curr Opin Clin Nutr Metab Care. 2016 Nov;19(6):439-445.

¹⁰⁰ Andrews KW, et al. Analytical ingredient content and variability of adult multivitamin/mineral products: national estimates for the Dietary Supplement Ingredient Database. Am J Clin Nutr. 2017 Feb;105(2):526-539. doi: 10.3945/ajcn.116.134544. Epub 2016 Dec 14.

¹⁰¹ Mudryj AN, et al.Folate intakes from diet and supplements may place certain Canadians at risk for folic acid toxicity. Br J Nutr. 2016 Oct;116(7):1236-1245. Epub 2016 Sep 9.

¹⁰²Flynn A, et al. Estimating safe maximum levels of vitamins and minerals in fortified foods and food supplements. Eur J Nutr. 2017 Dec;56(8):2529-2539. doi: 10.1007/s00394-016-1288-8. Epub 2016 Aug 8.

¹⁰³ Drake, Frei, et al. Micronutrient Inadequacies in the US Population: An Overview. Linus Pauling Institute. Oregon State University. <u>https://lpi.oregonstate.edu/mic/micronutrient-inadequacies/overview Published 11/2017</u>; reviewed 3/2018

¹⁰⁴ Wallace, T.C.; McBurney, M.; Fulgoni, V.L. Multivitamin/mineral supplement contribution to micronutrient intakes in the United States, 2007–2010. J. Am. Coll. Nutr. 2014, 33, 94–102

¹⁰⁵ U.S. Department of Agriculture, Agricultural Research Service. Nutrient Intakes from Food and Beverages: Mean Amounts Consumed per Individual, by Gender and Age, What We Eat in America, NHANES 2013-2014. 2016

¹⁰⁶ Lisette Krul, Bas H.A. Kremer, Niels B. Lucas Luijckx & Winfried R. Leeman (2016): Quantifiable risk-benefit assessment of micronutrients: from theory to practice, Critical Reviews in Food Science and Nutrition

¹⁰⁷ Judy A. Driskell, Professor of Nutritional Science and Dietetics. Upper Safe Levels of Intake for Adults: Vitamins, Macrominerals, and Trace Minerals. http://extensionpublications.unl.edu/assets/html/nf580/build/nf580.htm

¹⁰⁸ Isabelle Moyersoen, et al. Intake of Fat-Soluble Vitamins in the Belgian Population: Adequacy and Contribution of Foods, Fortified Foods and Supplements. Nutrients 2017, 9, 860; doi:10.3390/nu9080860

¹⁰⁹ Brodziak-Dopierała B, et al. The Content of Mercury in Herbal Dietary Supplements. Biol Trace Elem Res. 2018 Sep;185(1):236-243. doi: 10.1007/s12011-018-1240-2. Epub 2018 Jan 17.

¹¹⁰ McCabe et al. The impact of essential fatty acid, B vitamins, vitamin C, magnesium and zinc supplementation on stress levels in women: a systematic review. JBI Database System Rev Implement Rep. 2017 Feb;15(2):402-453. doi: 10.11124/JBISRIR-2016-002965.

¹¹¹ Gabbanini S. Analysis of in vitro release through reconstructed human epidermis and synthetic membranes of multivitamins from cosmetic formulations. J Pharm Biomed Anal. 2010 Aug 1;52(4):461-7. doi: 10.1016/j.jpba.2010.01.029. Epub 2010 Jan 21.

¹¹² Petkovich M et al. Modified-release oral calcifediol corrects vitamin D insufficiency with minimal CYP24A1 upregulation. J Steroid Biochem Mol Biol. 2015 Apr;148:283-9. doi: 10.1016/j.jsbmb.2014.11.022. Epub 2014 Nov 22.



¹¹³Liu Z et al. Stimuli-Responsive Capsule Membranes for Controlled Release in Pharmaceutical Applications. Curr Pharm Des. 2017;23(2):295-301. doi: 10.2174/1381612822666161021141429

¹¹⁴ Pandit et al. Recent Advancement and Technological Aspects of Pulsatile Drug Delivery System - A Laconic Review. Curr Drug Targets. 2017;18(10):1191-1203. doi: 10.2174/1389450117666160208144343.

¹¹⁵ Wang R et al. Bioavailability and Bioequivalence Aspects of Oral Modified-Release Drug Products. AAPS J. 2017 Mar;19(2):360-366. doi: 10.1208/s12248-016-0025-9. Epub 2016 Dec 21.

¹¹⁶ Sprague SM et al. Use of Extended-Release Calcifediol to Treat Secondary Hyperparathyroidism in Stages 3 and 4 Chronic Kidney Disease. Am J Nephrol. 2016;44(4):316-325. Epub 2016 Sep 28.

¹¹⁷ Zhu K et al. Preparation and characterisation of a novel hydrogel based on Auricularia polytricha β-glucan and its bio-release property for vitamin B₁₂ delivery. J Sci Food Agric. 2018 May;98(7):2617-2623. doi: 10.1002/jsfa.8754. Epub 2017 Nov 17.
 ¹¹⁸ Krebs-Smith SM, Guenther PM, Subar AF, Kirkpatrick SI, Dodd KW. Americans do not meet federal dietary recommendations. J Nutr. 2010 Oct;140(10):1832-8. Epub 2010 Aug

¹¹⁹ USDA United States Department of Agriculture. Center for Nutrition Policy and Promotion. <u>https://www.cnpp.usda.gov/hei-scores-americans</u>

¹²⁰ Katzhendler I¹, Mäder K, Friedman M. Structure and hydration properties of hydroxypropyl methylcellulose matrices containing naproxen and naproxen sodium. Int J Pharm. 2000 May 10;200(2):161-79

¹²¹ Biswas N, Sahoo RK, Guha A, Kuotsu K. Chronotherapeutic delivery of hydroxypropylmethylcellulose based mini-tablets: an in vitro-in vivo correlation. Int J Biol Macromol. 2014 May;66:179-85. doi: 10.1016/j.ijbiomac.2014.02.036. Epub 2014 Feb 22

¹²² Mehta RY, Missaghi S, Tiwari SB, Rajabi-Siahboomi AR. Application of Ethylcellulose Coating to Hydrophilic Matrices: A Strategy to Modulate Drug Release Profile and Reduce Drug Release Variability. AAPS PharmSciTech. 2014 May 22. [Epub ahead of print]
 ¹²³ Pygall S et al. Extended release of flurbiprofen from tromethamine-buffered HPMC hydrophilic matrix tablets. Pharm Dev Technol. 2018 Nov;23(9):874-881. doi: 10.1080/10837450.2017.1301470. Epub 2017 Mar 16

¹²⁴ Martin Kohlmeier, Department of Nutrition, UNC. Nutrient Metabolism, Structures, Functions and Genes, Second Edition. 2015 Elsevier Ltd. Chapter 3 pages 37-60. ISBN: 978-0-12-387784-0

¹²⁵ Martini F, Nath JL, Bartholomew EF. Fundamentals of Anatomy & Physiology. 11th ed. Boston, MA: Pearson; 2017.
 ¹²⁶ Rebekah D. Alcock et al. Bone Broth Unlikely to Provide Reliable Concentrations of Collagen Precursors Compared With Supplemental Sources of Collagen Used in Collagen Research. International Journal of Sport Nutrition and Exercise Metabolism, 2019, 29, 265-272. https://doi.org/10.1123/ijsnem.2018-0139

¹²⁷ Park JE et al. The stability of water- and fat-soluble vitamin in dentifrices according to pH level and storage type. Biomed Chromatogr. 2016 Feb;30(2):191-9. doi: 10.1002/bmc.3535. Epub 2015 Jul 22.

¹²⁸ <u>https://www.cnn.com/2012/08/14/health/childrens-vitamins-refund/index.html</u>. The amount of DHA in Disney and Marvel Complete gummy equaled only one-thousandth of what the marketers claimed per serving for children age 4 & older. For smaller children, the discrepancy was even more significant. Only five-10-thousandths of what the company claimed was in Disney and Marvel Complete gummies/tablets for children ages 2 -4.

¹²⁹ David Schardt. Why most chewable and gummy multivitamins may not be a good choice> Nutrition Action. Center for Science in the Public Interest. NOVEMBER 30, 2016

¹³⁰ Nutraceuticals World. A trade publication for dietary supplement formulators and manufacturers. July/August 2012 pages 36-44, Delivery Systems

¹³¹ Yutaka Okuda,*a Yasunobu Okamoto,a Yosuke Irisawa,b Kazuto Okimoto,a Takashi Osawa,a and Shinji Yamashitac Formulation Design for Orally Disintegrating Tablets Containing Enteric-Coated Particles. a Towa Pharmaceutical Co., Ltd.; 26–7 Ichiban-cho, Kadoma, Osaka 571–0033, Japan: b Towa Pharmaceutical Co., Ltd.; 34–2 Taiheidai, Shoo-cho, Katsuta-gun, Okayama 709–4321, Japan: and c Faculty of Pharmaceutical Sciences, Setsunan University; 45–1 Nagaotouge-cho, Hirakata, Osaka 573–0101, Japan. Received September 26, 2013; accepted February 24, 2014

¹³² Prasertmanakit S¹, Praphairaksit N, Chiangthong W, Muangsin N. Ethyl cellulose microcapsules for protecting and controlled release of folic acid. AAPS PharmSciTech. 2009;10(4):1104-12. doi: 10.1208/s12249-009-9305-3. Epub 2009 Sep 10.

¹³³ Møller P¹, Viscovich M, Lykkesfeldt J, Loft S, Jensen A, Poulsen HE. Vitamin C supplementation decreases oxidative DNA damage in mononuclear blood cells of smokers. Eur J Nutr. 2004 Oct;43(5):267-74. Epub 2004 Jan 6

¹³⁴ Cook MT, Saratoon T, Tzortzis G, Edwards A, Charalampopoulos D, Khutoryanskiy VV. CLSM method for the dynamic observation of pH change within polymer matrices for oral delivery. Biomacromolecules. 2013 Feb 11;14(2):387-93. doi: 10.1021/bm301569r. Epub 2013 Jan 15

¹³⁵ David Julian McClements. Recent developments in encapsulation and release of functional food ingredients: delivery by design. Current Opinion in Food Science. Volume 23, October 2018, Pages 80-84



¹³⁶ Cheng W et al. pH-Sensitive Delivery Vehicle Based on Folic Acid-Conjugated Polydopamine-Modified Mesoporous Silica Nanoparticles for Targeted Cancer Therapy. ACS Appl Mater Interfaces. 2017 Jun 7;9(22):18462-18473. doi: 10.1021/acsami.7b02457. Epub 2017 May 22

¹³⁷ Ghorpade VS et al. Citric acid crosslinked cyclodextrin/hydroxypropylmethylcellulose hydrogel films for hydrophobic drug delivery. Int J Biol Macromol. 2016 Dec;93(Pt A):75-86. doi: 10.1016/j.ijbiomac.2016.08.072. Epub 2016 Aug 28.

¹³⁸ Chen K et al. Study of controlled-release floating tablets of dipyridamole using the dry-coated method. Drug Dev Ind Pharm. 2018 Jan;44(1):116-124. doi: 10.1080/03639045.2017.1386198. Epub 2017 Oct 17.

¹³⁹Bruce N. Ames[,] et al. Prolonging Healthy Aging: Longevity Vitamins and Proteins. Published under the PNAS license. This article contains supporting information online at www.pnas.org/lookup/suppl/doi:10.1073/pnas.1809045115/-/DCSupplemental

¹⁴⁰ Morsen, E.R. Iron nutrition and absorption: dietary factors which impact iron bioavailability. Journal of the American Dietetic Association (1988): 786-790.

¹⁴¹ West, Adrian R., and Phillip S. Oates. Mechanisms of Heme Iron Absorption: Current Questions and Controversies. World Journal of Gastroenterology. (2008): 4101–4110.

¹⁴² West, Adrian R., and Phillip S. Oates. Mechanisms of Heme Iron Absorption: Current Questions and Controversies. World Journal of Gastroenterology. (2008): 4101–4110.

¹⁴³¹⁴³ Craig WJ, Mangels AR. Position of the American dietetic association: vegetarian diets. J Am Diet Assoc. 2009;109(7):1266–82
 ¹⁴⁴ Martin Kohlmeier, Department of Nutrition, UNC. Nutrient Metabolism, Structures, Functions and Genes, Second Edition. 2015
 Elsevier Ltd. Chapter 10 pg. 632-707. ISBN: 978-0-12-387784-0

¹⁴⁵ Geissler, C.; Singh, M. Iron, meat and health. Nutrients 2011, 3, 283–316

¹⁴⁶ Ming Zhang, Wenjuan Han, Sanjue Hu, and Hui Xu. Methylcobalamin: A Potential Vitamin of Pain Killer.Neural Plast. 2013; 2013: 424651. Published online Dec 26, 2013. doi: 10.1155/2013/424651PMCID: PMC388874

¹⁴⁷ Kim J¹, Woodhouse LR, King JC, Welch RM, Li SJ, Paik HY, Joung H. Relationships between faecal phytate and mineral excretion depend on dietary phytate and age. Br J Nutr. 2009 Sep;102(6):835-41. doi: 10.1017/S0007114509289057. Epub 2009 Mar 9. ¹⁴⁸ Harland BF. Dietary fiber and mineral bioavailability. Nutr Res Rev. 1989 Jan;2(1):133-47. doi: 10.1079/NRR19890011.

¹⁴⁹ Brandon EF, Bakker MI, Kramer E, Bouwmeester H, Zuidema T, Alewijn M. Bioaccessibility of vitamin A, vitamin C and folic acid from dietary supplements, fortified food and infant formula. Int J Food Sci Nutr. 2014 Jun;65(4):426-35. doi: 10.3109/09637486.2013.869795. Epub 2014 Mar 13

¹⁵⁰ Ströhle A, Wolters M, Hahn A. Nutrient supplements--possibilities and limitations: part 2. Med Monatsschr Pharm. 2013 Jul;36(7):252-66; guiz 267-8

¹⁵¹ Carr AC¹, Bozonet SM, Vissers MC. A randomised cross-over pharmacokinetic bioavailability study of synthetic versus kiwifruitderived vitamin C. Nutrients. 2013 Nov 11;5(11):4451-61. doi: 10.3390/nu5114451.

¹⁵²Position of the Academy of Nutrition and Dietetics: Micronutrient Supplementation. JOURNAL OF THE ACADEMY OF NUTRITION AND DIETETICS. November 2018 Volume 118 Number 11

¹⁵³ Pope S et al. Cerebral folate deficiency: Analytical tests and differential diagnosis. J Inherit Metab Dis. 2019 Mar 27. doi: 10.1002/jimd.12092. [Epub ahead of print]

¹⁵⁴ Pannerec A et al. Vitamin B12 deficiency and impaired expression of amnionless during aging. J Cachexia Sarcopenia Muscle. 2018 Feb;9(1):41-52. doi: 10.1002/jcsm.12260. Epub 2017 Nov 21.

¹⁵⁵ Dominika Skolmowska and Dominika Gła, bska. Analysis of Heme and Non-Heme Iron Intake and Iron Dietary Sources in Adolescent Menstruating Females in a National Polish Sample. Nutrients 2019, 11, 1049; doi:10.3390/nu11051049

¹⁵⁶ Yao Z et al. Magnesium Citrate Protects Against Vascular Calcification in an Adenine-induced Chronic Renal Failure Rat Model. J Cardiovasc Pharmacol. 2018 Dec;72(6):270-276. doi: 10.1097/FJC.0000000000000590.

¹⁵⁷ Thakker KM, Sitren HS, Gregory JF III, Schmidt GL, Baumgartner TG. Dosage form and formulation effects on the bioavailability of vitamin E, riboflavin, and vitamin B-6 from multivitamin preparations. Am J Clin Nutr 1987;45:1472–9

¹⁵⁸ Wegmuller R et al. Zinc absorption by young adults from supplemental zinc citrate is comparable with that from zincgluconate and higher than from zinc oxide. J Nutr. 2014 Feb;144(2):132-6. doi: 10.3945/jn.113.181487. Epub 2013 Nov 20.

¹⁵⁹Lee JL et al. Alleviation of ascorbic acid-induced gastric high acidity by calcium ascorbate in vitro and in vivo. Korean J Physiol Pharmacol. 2018 Jan;22(1):35-42. doi: 10.4196/kjpp.2018.22.1.35. Epub 2017 Dec 22.

¹⁶⁰ Candia Y et al. Effect of various calcium salts on non-heme iron bioavailability in fasted women of childbearing age. J Trace Elem Med Biol. 2018 Sep;49:8-12. doi: 10.1016/j.jtemb.2018.04.029. Epub 2018 Apr 23.

¹⁶¹Corte-Real J, et al. Interaction of divalent minerals with liposoluble nutrients and phytochemicals during digestion and influences on their bioavailability - a review. Food Chem. 2018 Jun 30;252:285-293. doi: 10.1016/j.foodchem.2018.01.113.



¹⁶² Jeroense FMD et al. Consumption of Galacto-Oligosaccharides Increases Iron Absorption from Ferrous Fumarate: A Stable Iron Isotope Study in Iron-Depleted Young Women. J Nutr. 2019 May 1;149(5):738-746. doi: 10.1093/jn/nxy327.

¹⁶³ Huang J et al. A Prospective Study of Serum Vitamin E and 28-Year Risk of Lung Cancer. J Natl Cancer Inst. 2019 May 11. pii: djz077. doi: 10.1093/jnci/djz077. [Epub ahead of print]

¹⁶⁴ Ates M et al. Dose-Dependent Absorption Profile of Different Magnesium Compounds. Biol Trace Elem Res. 2019 Feb 13. doi: 10.1007/s12011-019-01663-0. [Epub ahead of print]

¹⁶⁵ Elizabeth A Yetley. Multivitamin and multimineral dietary supplements: definitions, characterization, bioavailability, and drug interactions. Am J Clin Nutr 2007;85(suppl):269S–76S. Printed in USA. © 2007 American Society for Nutrition

¹⁶⁶ Bush MJ¹, Verlangieri AJ. .An acute study on the relative gastro-intestinal absorption of a novel form of calcium ascorbate. Res Commun Chem Pathol Pharmacol. 1987 Jul;57(1):137-40

¹⁶⁷ Flore R¹, Ponziani FR, Di Rienzo TA, Zocco MA, Flex A, Gerardino L, Lupascu A, Santoro L, Santoliquido A, Di Stasio E, Chierici E, Lanti A, Tondi P, Gasbarrini A. Something more to say about calcium homeostasis: the role of vitamin K2 in vascular calcification and osteoporosis. Eur Rev Med Pharmacol Sci. 2013 Sep;17(18):2433-40

¹⁶⁸ Coudray C¹, Rambeau M, Feillet-Coudray C, Gueux E, Tressol JC, Mazur A, Rayssiguier Y. Study of magnesium bioavailability from ten organic and inorganic Mg salts in Mg-depleted rats using a stable isotope approach. Magnes Res. 2005 Dec;18(4):215-23
 ¹⁶⁹ Card DJ, Gorska R, Cutler J, Harrington DJ. Vitamin K metabolism: Current knowledge and future research. Mol Nutr Food Res. 2013 Dec 27. doi: 10.1002/mnfr.201300683.

¹⁷⁰ Heaney RP. Factors influencing the measurement of bioavailability, taking calcium as a model. J Nutr 2001;131:13445–85
 ¹⁷¹ Scaglione F¹, Panzavolta G. Folate, folic acid and 5-methyltetrahydrofolate are not the same thing. Xenobiotica. 2014 May;44(5):480-8. doi:0.3109/00498254.2013.845705. Epub 2014 Feb 4.

¹⁷²Froese DS et al. Vitamin B₁₂, folate, and the methionine remethylation cycle-biochemistry, pathways, and regulation. J Inherit Metab Dis. 2018 Dec 27. doi: 10.1002/jimd.12009. [Epub ahead of print]

¹⁷³ Thakkar K. et al. Treatment of vitamin B12 deficiency-methylcobalamine? Cyancobalamine? Hydroxocobalamin?-clearing the confusion. Eur J Clin Nutr. 2015 Jan;69(1):1-2. doi: 10.1038/ejcn.2014.165. Epub 2014 Aug 13.

¹⁷⁴ Grzegorz B. Wasilewski, et al. The Bone—Vasculature Axis: Calcium Supplementation and the Role of Vitamin K. Frontiers in Cardiovascular Medicine. REVIEW published: 05 February 2019. doi: 10.3389/fcvm.2019.00006

¹⁷⁵ Schuchardt JP et al. Intestinal Absorption and Factors Influencing Bioavailability of Magnesium-An Update. Curr Nutr Food Sci. 2017 Nov;13(4):260-278. doi: 10.2174/1573401313666170427162740.

¹⁷⁶ Booth A et al. A Closer look at calcium absorption and the benefits and risks of dietary versus supplemental calcium. Postgrad Med. 2013 Nov;125(6):73-81. doi: 10.3810/pgm.2013.11.2714

¹⁷⁷Hunt JR et al. Bioavailability algorithms in setting Recommended Dietary Allowances: lessons from iron, applications to zinc. J Nutr. 1996 Sep;126(9 Suppl):2345S-2353S. doi: 10.1093/jn/126.suppl_9.2345S.

¹⁷⁸ Chen GD, et al. Association of dietary consumption and serum levels of vitamin A and β-carotene with bone mineral density in Chinese adults. Bone. 2015 Oct;79:110-5. doi: 10.1016/j.bone.2015.05.028. Epub 2015 May 28

¹⁷⁹ Castenmiller JJM, West CE. Bioavailability and bioconversion of carotenoids. Annu Rev Nutr1998;18:19–38.

¹⁸⁰ Oxley A, Berry P, Taylor GA, Cowell J, Hall MJ, Hesketh J, Lietz G, Boddy AV. An LC/MS/MS method for stable isotope dilution studies of β-carotene bioavailability, bioconversion, and vitamin A status in humans. J Lipid Res 2014;55:319–28

¹⁸¹ Borel P, Desmarchelier C, Nowicki M, Bott R. A combination of single-nucleotide polymorphisms is associated with interindividual variability in dietary β -carotene bioavailability in healthy men. J Nutr2015;145:1740–7.

¹⁸² Borel P, Moussa M, Reboul E, Lyan B, Defoort C, Vincent-Baudry S, Maillot M, Gastaldi M, Darmon M, Portugal H, et al. Human plasma levels of vitamin E and carotenoids are associated with genetic polymorphisms in genes involved in lipid metabolism. J Nutr 2007;137:2653–9

¹⁸³ Cooperstone, J. L., Goetz, H. J., Riedl, K. M., Harrison, E. H., Schwartz, S. J., & Kopec, R. E. (2017). Relative contribution of αcarotene to postprandial vitamin A concentrations in healthy humans after carrot consumption. The American journal of clinical nutrition, 106(1), 59–66. doi:10.3945/ajcn.116.150821

¹⁸⁴ Ming Zhang, Wenjuan Han, Sanjue Hu, and Hui Xu. Methylcobalamin: A Potential Vitamin of Pain Killer.Neural Plast. 2013; 2013: 424651. Published online Dec 26, 2013. doi: 10.1155/2013/424651PMCID: PMC388874

¹⁸⁵ Ito S, Izumi Y, Niidome T, Ono Y. Methylcobalamin prevents mutant superoxide dismutase-1-induced motor neuron death in vitro. Neuroreport. 2017 Jan 18;28(2):101-107. doi: 10.1097/WNR.0000000000000716.

¹⁸⁶ Kodama Y et al. Effectiveness of vitamin K2 on osteoporosis in adults with cerebral palsy. Brain Dev. 2017 Nov;39(10):846-850. doi: 10.1016/j.braindev.2017.05.012. Epub 2017 Jun 16.



¹⁸⁷ Halder M. Vitamin K: Double Bonds beyond Coagulation Insights into Differences between Vitamin K1 and K2 in Health and Disease. Int J Mol Sci. 2019 Feb 19;20(4). pii: E896. doi: 10.3390/ijms20040896.

¹⁸⁸ Knapen MH1, Drummen NE, Smit E, Vermeer C, Theuwissen E. Three-year low-dose Vitamin K2 (menaquinone-7) supplementation helps decrease bone loss in healthy postmenopausal women. Osteoporos Int. 2013 Sep;24(9):2499-507. doi: 10.1007/s00198-013-2325-6. Epub 2013 Mar 23

¹⁸⁹ Liu YP, et al. (2015) Inactive matrix Gla protein is causally related to adverse health outcomes: a Mendelian randomization study in a Flemish population. Hypertension 65(2):463-470

¹⁹⁰ Cheung CL, Sahni S, Cheung BM, Sing CW, Wong IC. Vitamin K intake and mortality in people with chronic kidney disease from NHANES III. Clin Nutr. 2015 Apr;34(2):235-40. doi: 10.1016/j.clnu.2014.03.011. Epub 2014 Apr 2

¹⁹¹ Ponziani FR, et al. Subclinical atherosclerosis is linked to small intestinal bacterial overgrowth via vitamin K2-dependent mechanisms. World J Gastroenterol. 2017 Feb 21;23(7):1241-1249. doi: 10.3748/wjg.v23.i7.1241.

¹⁹² Uwe Gröber, Joachim Schmidt, and Klaus Kisters. Magnesium in Prevention and Therapy. Nutrients 2015, 7, 8199-8226; doi:10.3390/nu7095388

¹⁹³ Multivitamin/mineral Supplements Fact Sheet for Health Professionals. National Institutes of Health - Office of Dietary Supplements. July 8, 2015. https://ods.od.nih.gov/factsheets/MVMS-HealthProfessional/. Accessed March 18, 2018

¹⁹⁴ Salgia RJ,Brown K. Diagnosis and management of hereditary hemochromatosis. Clin Liver Dis. 2015 Feb;19(1):187-98. doi: 10.1016/j.cld.2014.09.011. Epub 2014 Oct 23.

¹⁹⁵ Zhang H et al. Role of iron metabolism in heart failure: From iron deficiency to iron overload. Biochem Biophys Acta Mol Basis Dis. 2019 Jul 1;1865(7):1925-1937. doi: 10.1016/j.bbadis.2018.08.030. Epub 2018 Aug 26.

¹⁹⁶ Tanvetyanon, T, Bepler G et al. Beta-carotene in multivitamins and the possible risk of lung cancer among smokers versus former smokers: a meta-analysis and evaluation of national brands. Cancer. 2008 Jul 1;113(1):150-7. doi: 10.1002/cncr.23527
 ¹⁹⁷ Boonyawat K et al. The effect of low-dose oral vitamin K supplementation on INR stability in patients receiving warfarin. A randomized trial. Thromb Haemost. 2016 Aug 30;116(3):480-5. doi: 10.1160/TH16-04-0320. Epub 2016 Jun 23.

¹⁹⁸ Important Drug and Food Information From the National Institutes of Health Clinical Center Drug-Nutrient Interaction Task Force. Warfarin (Coumadin) and Vitamin K. 2019

¹⁹⁹Natural Medicine Professional Data Base. <u>https://naturalmedicines.therapeuticresearch.com/databases/health-</u> wellness/professional.aspx?productid=1400 2019